

made in Italy







The Product Line

CONFIGURATIONS

Grinder Configurations

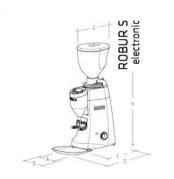


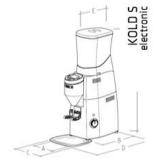
VERSION			
ELECTRONIC	E	on demand grinding	grind fresh
MANUAL	M	The on-off switch is used to grind or stop the appliance	doser
AUTOMATIC	Au	the appliance starts automatically every 12 doses (6 doses in the MINI/LUX models). It switches off automatically when the doser is full	doser
TIMER	Т	to switch the appliance on, turn the timer knob clockwise. The appliance switches off automatically when time is over	doser
GROCERY	G	The on-off switch is used to grind or stop the appliance	shop



low volume — medium volume — high volume >>







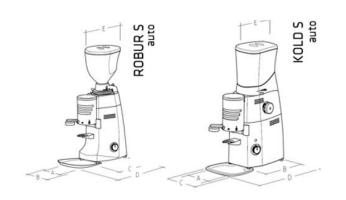


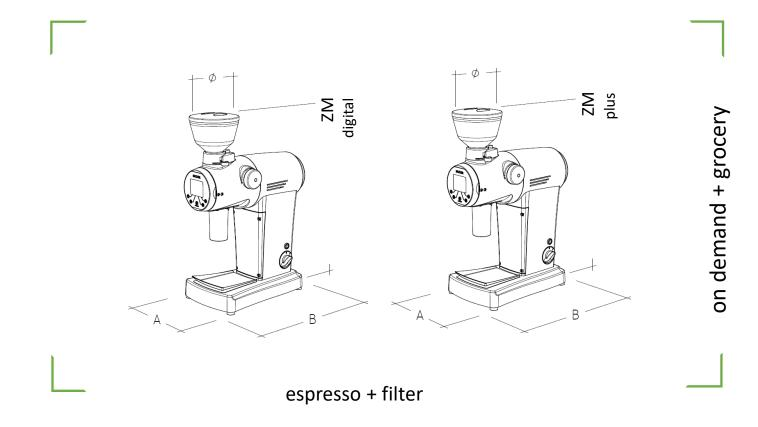
low volume

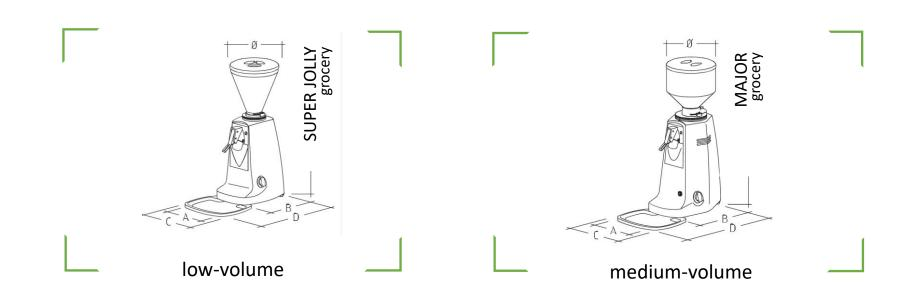
medium volume

high volume >>











Mini

flat burrs

COMMERCIAL GRINDER | COMPACT SIZE

configurations: MINI A: E | MINI B: E | MINI doser: M - T | MINI FILTER: E

Mazzer MINI is the gold-standard compact sized commercial coffee grinder. Small dimensions, heavy duty die-cast aluminum body, stepless control and ease of use make it an ideal choice suited for small cafes, low-volume shops and restaurants who want a professional edge.



mini a



mini b electronic



mini filter



mini doser

FEATURES



Stepless micrometrical grind adjustment

electronic versions

Grinds on demand, every dose of coffee is fresh
Electronic control panel
Single and double dose with independent adjustement
Manual grinding
Portafilter holder
MINI A and MINI Filter: Grind coffee using control panel
MINI B: Grind by inserting the portafilter

OPTION

320 g hopper, 1 kg hopper, tamping support base, 600 g hopper (Mini Filter)

COLORS

pure white matte black matte gray silver polished alu. bright red sunny yellow (not for doser)



Mini



COMMERCIAL GRINDER | COMPACT SIZE

configurations: MINI A: E | MINI B: E | MINI doser: M - T | MINI FILTER: E

CERTIFICATIONS

Mini A, Mini Filter, Mini Doser:































Mini A - B

	mm	inches
А	1 68	6 ¾
В	200	7 ¾
C	340	13 ½
Н	470	18 ½
Ø	1 60	6 1/4



Mini Doser

	mm	inches
A	168	6 ¾
В	200	7 ¾
С	340	13 ½
Н	470	18 1/2
Ø	160	6 1/4



М	in	i F	ilt	er

	mm	inches
А	1 68	6 ¾
В	200	7 1/4
С	340	13 ½
Н	430	17
Ø	160	6 1/4

	MINI A	MINI B	MINI FILTER	MINI DOSER
Power	250 watt	250 watt	250 watt	250 watt
Grinding Burrs	ref. 189D 64mm (2 1/2 inches)	ref. 189D 64mm (2 1/2 inches)	ref. 189D 64mm (2 1/2 inches)	ref. 182D 58mm (2 1/4 inches)
	1400 rpm @50Hz 1600 rpm	1400 rpm @50Hz 1600 rpm		1400 rpm @50Hz 1600 rpm
Grinding burrs speed	@60Hz	@60Hz	@60Hz	@60Hz
Hopper capacity	0.6 kg (1.3 lbs)	0.6 kg (1.3 lbs)	0.32 kg (0.7 lbs)	0.6 kg (1.3 lbs)
Net weight	10.2 kg (22.5 lbs)			

Lux

COMMERCIAL GRINDER | FLAT BURRS

configurations:

M - T - Au

Mazzer LUX is sized between the Mazzer Mini and the Mazzer Super Jolly. It's available with programming to allow for a manual switch, a time switch, and an automatic start that kicks in every six doses.







FEATURES



Stepless micrometrical grind adjustment

OPTION

Oversized dose (8-10.5 g – 0.28-0.36 oz)
Spring tamper with extended portafilter support

COLORS





Lux

COMMERCIAL GRINDER | FLAT BURRS

configurations:

M - T - Au







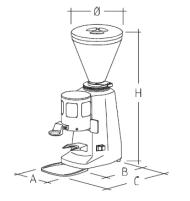






	LUX
Power	250 watt
Grinding Burrs	ref. 195D 61 mm (2 3/8 inches)
Grinding burrs speed	1400 rpm @50Hz 1600 rpm @60Hz
Hopper capacity	1.2 kg (2.7 lbs)
Net weight	11 kg (24.5 lbs)





	шш	inches
А	180	7
В	250	10
C	380	15
Н	580	23
Ø	212	8 1/4

Super Jolly

A LIFETIME OF GREAT ESPRESSO

configurations: E - M - T - Au - G

The Mazzer Super Jolly is one of the most well-known Mazzer grinders. Its grind quality, ease of use, and durability make it the premier choice for many small to mid-sized cafes.



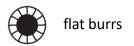
super jolly electronic



super jolly doser



super jolly grocery



FEATURES



Stepless micrometrical grind adjustment

electronic version

Grinds on demand, every dose of coffee is fresh
Electronic dosing controlled by three dosing buttons on the control panel.
Single shot dosing and double shot dosing with independent adjusting
Manual grinding with on demand dosing.
Double and single shot buttons can be programmed by time
via the electronic control panel

OPTION

Doser configuration: Oversized dose (8-10.5 g - 0.28-0.36 oz)

Spring tamper with extended portafilter support

Easy tamper for doser

Grocery configuration: Grocery container

Hoppers: 320 g, 600 g

COLORS





Super Jolly



A LIFETIME OF GREAT ESPRESSO

configurations:

E - M - T - Au - G















	Super Jolly E		
	mm	inches	
А	195	7 ¾	
В	263	10 1/2	
C	240	9 1/2	
D	420	16 1/2	
Н	610	24	
Ø	212	8 1/4	



	Super Jolly A-M-T		
	mm	inches	
А	195	7 1/4	
В	263	10 1/2	
C	240	9 1/2	
D	420	16 ½	
Н	610	24	
Ø	212	8 1/4	



	Super Jolly G		
	mm	inches	
А	195	7 1/4	
В	263	10 1/2	
C	240	9 ½	
D	420	16 1/2	
Н	610	2/1	
Ø	212	8 1/4	

	Super Jolly E	Super Jolly A - M - T	Super Jolly G
Power	350 watt	350 watt	350 watt
Grinding Burrs	ref. 33M 64 mm (2 1/2 inches)	single ph.33M - three ph.33T 64mm (2 1/2 inches)	single ph. 33M - three ph. 33T 64 mm (2 1/2 inches)
	1400 rpm @50Hz 1600 rpm		
Grinding Burrs Speed	@60Hz	1400 rpm @50Hz 1600 rpm @60Hz	1400 rpm @50Hz 1600 rpm @60Hz
Hopper capacity	1.2 kg (2.7 lbs)	1.2 kg (2.7 lbs)	1.2 kg (2.7 lbs)
Net weight	14 kg (31 lbs)	14 kg (31 lbs)	13 kg (29 lbs)



Super Jolly | V Up

flat burrs

RELIABLE AND ESSENTIAL

configurations: E – M - T - Au

Super Jolly V Up our newest offering from the Mazzer V line is reliable, easy to use, and has everything you need to make excellent coffee in a small to medium-sized coffee shop. The grinder is the only one in the Mazzer range to feature a straightforward touch display.



Super Jolly V Up electronic



Super Jolly V Up doser

FEATURES



Stepless micrometric grinding adjustment

electronic version

Functional touch display that is durable, straightforward, and colorful. Programmable single and double dose buttons.. Manual grinding mode configurable as third dose. Manual grinding pause function.



Keep grounds from getting on the counter (ELECTROSTATIC CHARGE REDUCTION) while getting UNIFORM COFFEE GROUNDS in your portafilter with the Grind Flow Control (GFC) System. GFC consists of a removable aluminum outlet insert equipped with a through-flow wire damper.



On-Demand grinding can be activated with the portafilter



Universal portafilter holder adjustable in height

doser version

Standard fitted conveyor.

OPTION



Tag holder to place the name of the coffee on the hopper

COLORS

pure white matte black matte gray silver polished alu. bright red







Super Jolly V Up electronic – touch screen

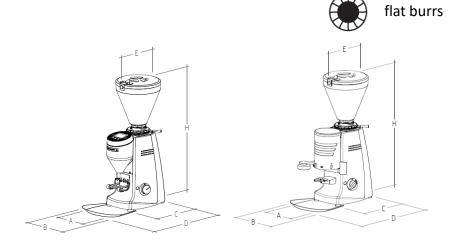
Super Jolly | V Up

RELIABLE AND ESSENTIAL

configurations: E - M - T - Au

CERTIFICATIONS





Su	per Jolly	V Up E
	mm	in
Α	207	8 1/4
В	240	9 1/2
С	255	10
D	404	16
Н	601	23 1/2
E	209	8 1/4

	mm	in
١	207	8 1/4
	240	9 1/2
	255	10
)	404	16
	601	23 1/2
	209	8 1/4

Super Jolly V Up M-T -A

	Super Jolly V Up E	Super Jolly V Up M – T - A
Power	350 watt	350 watt
Grinding Burrs	ref. 233M 64 mm flat (2 1/2 inches)	single ph.233M - three ph.33T flat 64mm (2 1/2 inches)
Grinding Burrs Speed	1400 rpm @50Hz 1600 rpm @60Hz	1400 rpm @50Hz 1600 rpm @60Hz
Hopper capacity	1.1 kg (2.4 lbs)	1.1 kg (2.4 lbs)
Net weight	14 kg (31 lbs)	14 kg (31 lbs)

Super Jolly | V Pro

YOUR COFFEE WINGMAN

configurations: E - T - Au

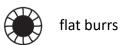
Iconic design, cutting-edge-technology and top reliability, the Super Jolly V Pro is a premium grinder for demanding small to medium sized cafés looking for quality, ease of use and consistent results. The evolution of its design, updated with new, sleek lines, makes the Super Jolly V Pro a contemporary classic, a modern grinder which pays tribute to the 1971 Jolly model.



Super Jolly V Pro electronic



Super Jolly V Pro doser



FEATURES



Easy to clean grinding chamber with no loss of grind settings



Tag holder to place the name of the coffee on the hopper



Memory Track System to index grind settings on the collar



Stepless micrometric grinding adjustment

electronic version

19-language electronic control panel. Programmable single, double and third dose buttons. Manual grinding. Steps of a hundredth of a second. Manual grinding mode. Daily grinding statistics. Pause function in between grinding. Alerts on service needs.



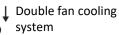
Keep grounds from getting on the counter (ELECTROSTATIC CHARGE REDUCTION) while getting UNIFORM COFFEE GROUNDS in your portafilter with the Grind Flow Control (GFC) System. GFC consists of a removable aluminum outlet insert equipped with a through-flow wire damper.



On-Demand grinding can be activated with the portafilter



Adjustable portafilter holder



OPTION



E: Wi-Fi connectivity module for IoT Internet of Things features. Titanium coated burrs.

A - M: Doser configuration: Oversized dose (8-10.5 g – 0.28-0.36 oz)

Spring tamper with extended portafilter support. Easy tamper for doser

COLORS

pure white matte black matte gray silver polished alu. bright red powder blue







Super Jolly | V Pro

YOUR COFFEE WINGMAN

configurations: E-T-Au

















_				_
Su	per	IOI	l٧	F

	mm	in
Α	207	8 1/4
В	240	9 1/2
С	255	10
D	404	16
Н	601	23 1/2
E	209	8 1/4

Super Jolly Au-T

	mm	in
Α	207	8 1/4
В	240	9 1/2
С	255	10
D	404	16
Н	601	23 1/2
E	209	8 1/4

	Super Jolly E	Super Jolly A - T
Power	350 watt	350 watt
Grinding Burrs	ref. 233M 64 mm flat (2 1/2 inches)	single ph.233M - three ph.33T flat 64mm (2 1/2 inches)
Grinding Burrs Speed	1400 rpm @50Hz 1600 rpm @60Hz	1400 rpm @50Hz 1600 rpm @60Hz
Hopper capacity	1.1 kg (2.4 lbs)	1.1 kg (2.4 lbs)
Net weight	15 kg (33 lbs)	15 kg (33 lbs)



Major |V

HIGH SPEED WITH FLAT BURRS

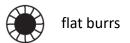
configurations: E - Au - M

The Mazzer Major V boasts low retention, flexibility to adapt to all situations, and performs well at any time of the day—from the morning rush to regular service. It's the grinder to have when a coffee shop wants to make the leap to the next level. Major V helps baristas complete their daily work with a user-friendly interface, new electronic features, and IoT optional technology.





major V automatic



FEATURES



Easy to clean grinding chamber with no loss of grind settings



Low retention geometries



Memory Track System to index grind settings on the collar



Stepless micrometric grinding adjustment

electronic version

19-language electronic control panel. Programmable single, double and third dose buttons. Manual grinding. Steps of a hundredth of a second. Manual grinding mode. Daily grinding statistics. Pause funcion in between grinding. Alerts on service needs.



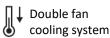
Keep grounds from getting on the counter (ELECTROSTATIC CHARGE REDUCTION) while getting UNIFORM COFFEE GROUNDS in your portafilter with the Grind Flow Control (GFC) System. GFC consists of a removable aluminum outlet insert equipped with a through-flow wire damper.



On-Demand grinding can be activated with the portafilter



Adjustable portafilter holder



OPTION



E: Wi-Fi connectivity module for IoT Internet of Things features. T151A burrs

A - M: Doser configuration: Oversized dose (8-10.5 g – 0.28-0.36 oz)

Spring tamper with extended portafilter support. Easy tamper for doser

COLORS





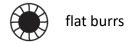




Major |V

HIGH SPEED WITH FLAT BURRS

configurations: E - Au - M







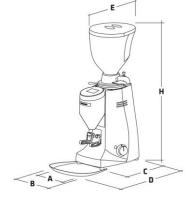














	mm	inches
Α	212	8 1/2
В	252	10
С	292	11 1/2
D	475	18 ¾
Н	681	26 ¾
Е	240	9 1/2



Major V A-M

	mm	inches
Α	234	9 1/4
В	252	10
С	287	11 1/2
D	464	18 1/4
Н	720	28 1/2
E	240	9 1/2

	Major V electronic	Major V automatic / manual
Power	650 watt	650 watt
Grinding Burrs	ref. 151A 83 mm (3 1/4 inches)	single ph. 151A - three ph. 151B 83 mm (3 1/4 inches)
Grinding Burrs Speed	1400 rpm @50Hz 1600 rpm @60Hz	1400 rpm @50Hz 1600 rpm @60Hz
Hopper capacity	1.6 kg (3.5 lbs)	1.6 kg (3.5 lbs)
Net weight	20.5 kg (45.2 lbs)	20.5 kg (45.2 lbs)

Major

GROCERY

configurations:

The Mazzer Major is a coffee grinder with 83mm (3 ¼ inches) flat burrs suitable for shops with medium consumption.



major grocery



FEATURES



Stepless micrometrical grind adjustment

With small bag holder

Grinding capacity with medium/fine fineness (single phase – three phase) $400 \div 750$ g/min ($0.9 \div 1.65$ lbs/min)

OPTION

Grocery container

COLORS

silver

Major

GROCERY

configurations:

CERTIFICATIONS



	Major
Power	650 watt
Grinding Burrs	single ph. 151B - three ph. 151C 83 mm (3 ¼ inches)
Grinding Burrs Speed	1400 rpm @50Hz 1600 rpm @60Hz
Hopper capacity	1.8 kg (4 lbs)
Net weight	18 kg (40 lbs)





Major G

	mm	inches
А	212	8 1/4
В	292	11 1/2
C	240	9 1/2
D	455	18
Н	635	25
Ø	212	8 1/4

Major | VP

FAST BUT GENTLE ON THE COFFEE BEANS

configurations:

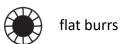
Ε

The Mazzer Major VP is the fastest grinder of the V line. Its innovative technologies allow for higher grinding speeds with lower RPM (revolutions per minute - 900 rmp @50Hz). Thanks to the high torque asynchronous motor the Major VP is designed to grind high volumes of coffee without overheating. The lower-revolution motor results in less noise and a longer lifespan for the grinder and its components. Major VP is the best choice for high volume coffee shops looking for a flat burr grinder fast while still gentle with the coffee beans to get full bodied extractions rich in flavor and taste.





Major VP electronic



FEATURES



Easy to clean grinding chamber with no loss of grind settings



Lower RPM (900rpm @50Hz - 1080rpm @60Hz)



Memory Track System to index grind settings on the collar



Stepless micrometric grinding adjustment

electronic version

19-language electronic control panel. Programmable single, double and third dose buttons. Manual grinding. Steps of a hundredth of a second. Manual grinding mode. Daily grinding statistics. Pause function in between grinding. Alerts on service needs.



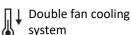
Keep grounds from getting on the counter (ELECTROSTATIC CHARGE REDUCTION) while getting UNIFORM COFFEE GROUNDS in your portafilter with the Grind Flow Control (GFC) System. GFC consists of a removable aluminum outlet insert equipped with interchangeable through-flow wire dampers.



On-Demand grinding can be activated with the portafilter



Adjustable portafilter holder

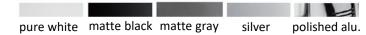




Wi-Fi connectivity module for IoT Internet of Things features.

The Major VP features red details to underline the sporty character of the grinder.

COLORS







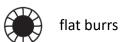


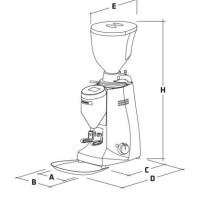
Major | VP

FAST BUT GENTLE ON THE COFFEE BEANS

configurations:







Major VP

	mm	inches
Α	212	8 1/2
В	252	10
С	292	11 1/2
D	475	18 ¾
Н	681	26 ¾
Е	240	9 1/2



















Kony |S

THE SMALLEST MAZZER GRINDER WITH CONICAL BURRS

configurations: E - Au

The Kony S is designed to enhance the aroma of your coffee. The distinctive Mazzer design spotlights precision machined components and high-tech electronics. It's equipped with 63mm conical burrs and works at a low speed of 420 rpm @50Hz and 500 rpm @60Hz. Kony S features excellent dose consistency, IoT connectivity, and a mind to barista ergonomics. This is the ideal choice for medium-high volume cafes.





Kony S doser



FEATURES



Easy to clean grinding chamber with no loss of grind settings



Tag holder to place the name of the coffee on the hopper



Memory Track System to index grind settings on the collar



Stepless micrometric grinding adjustment

electronic version

19-language electronic control panel. Programmable single, double and third dose buttons. Manual grinding. Steps of a hundredth of a second. Manual grinding mode. Daily grinding statistics. Pause funcion in between grinding. Alerts on service needs.



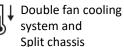
Keep grounds from getting on the counter (ELECTROSTATIC CHARGE REDUCTION) while getting UNIFORM COFFEE GROUNDS in your portafilter with the Grind Flow Control (GFC) System. GFC consists of a removable aluminum outlet insert equipped with a through-flow wire damper.



On-Demand grinding can be activated with the portafilter



Adjustable portafilter holder





Wi-Fi connectivity module for IoT Internet of Things features

OPTION

A: Doser configuration: Oversized dose (8-10.5 g – 0.28-0.36 oz)

Spring tamper with extended portafilter support. Easy tamper for doser


COLORS

pure white matte black matte gray silver polished alu. bright red









conical burrs

THE SMALLEST MAZZER GRINDER WITH CONICAL BURRS

configurations: E - Au



















	•		
	mm	in	
Α	208	8 1/4	
В	240	9 1/2	
C	264	10 1/2	
D	413	16 1/4	
Н	651	25 1/2	
F	208	8 1/4	



Kony S Au

	mm	in
Α	208	8 1/4
В	240	9 1/2
С	264	10 ½
D	413	16 1/4
Н	651	25 ½
Е	208	8 1/4

	Kony S electronic	Kony S automatic
Power	450 watt	450 watt
		single ph.191C 63 mm (2 1/2 inches)
Grinding Burrs	ref 191C 63 mm (2 1/2 inches)	three ph.192C 63 mm (2 2/3 inches)
Grinding Burrs Speed	420 rpm @50Hz 500 rpm @60Hz	420 rpm @50Hz 500 rpm @60Hz
Hopper capacity	1.3 kg (2.9 lbs)	1.3 kg (2.9 lbs)
Net weight	20 kg (44 lbs)	20 kg (44 lbs)

Robur |S

HIGH-PERFORMANCE GRINDER

configurations: E - Au

The Mazzer Robur S is a conical burrs grinder much favored by bartenders having to deal with large daily volumes and workloads. Average grinding speed is 1s/5g @50Hz, 1s/6g @60Hz. Consistent dosing, uniform coffee grounds, low retention and advanced electronics' functionality. It is pre-set for connecting to cloud (IoT), thus opening the way towards a whole spectrum of possibilities.



Robur S electronic



Robur S automatic



FEATURES



Easy to clean grinding chamber with no loss of grind settings



Memory Track System to index grind settings on the collar



Low retention geometries



Stepless micrometric grinding adjustment

electronic version

19-language electronic control panel. Programmable single, double and third dose buttons. Manual grinding. Steps of a hundredth of a second. Manual grinding mode. Daily grinding statistics. Pause funcion in between grinding. Alerts on service needs.

GFC - Grind Flow Control System



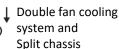
Get UNIFORM COFFEE GROUNDS in your portafilter while keeping grounds from getting on the counter (ELECTROSTATIC CHARGE REDUCTION). Removable aluminum outlet insert equipped with 3 interchangeable wire dampers. Choose the best damper for you according to coffee origin, roast profile, weather conditions or barista preferences (AntiClumping, AntiDust, Hybrid dampers).



On-Demand grinding can be activated with the portafilter



Adjustable portafilter holder





Wi-Fi connectivity module for IoT Internet of Things features

OPTION

A: Doser configuration: Oversized dose (8-10.5 g - 0.28-0.36 oz) Spring tamper with extended portafilter support. Easy tamper for doser

COLORS





conical burrs

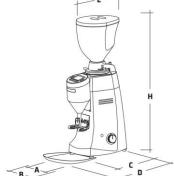
Robur |S

HIGH-PERFORMANCE GRINDER

CERTIFICATIONS

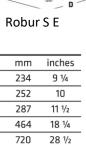
∰. (€ ﷺ

configurations: E - Au



	mm	inches
Α	234	9 1/4
В	252	10
С	287	11 1/2
D	464	18 1/4
Н	720	28 1/2
Е	240	9 1/2

Robur S Au



240

nches	
9 1/4	
10	
11 1/2	
18 1/4	
28 1/2	
9 1/2	



_	
_	Α
_	В
_	С
_	D
_	Н
	E

	Robur S electronic	Robur S automatic
Power	800 watt	800 watt
Grinding Burrs	ref. 186C 71 mm (2 3/4 inches)	single ph. 186C 71 mm (2 3/4 inches) - three ph. 187C 83 mm (3 1/4 inches)
Grinding Burrs Speed	420 rpm @50Hz 500 rpm @60Hz	420 rpm @50Hz 500 rpm @60Hz
Hopper capacity	1.6 kg (3.5 lbs)	1.6 kg (3.5 lbs)
Net weight	28 kg (62 lbs)	28 kg (62 lbs)



Kold |S

KEEP IT COOL

configurations: E - Au

Mazzer Kold S is built following a cool, sleek and forward-looking design. It conveys cutting-edge technology and premium quality. The Mazzer Kold S is, with Robur S, the fastest grinder in the product line (1s/5g @50Hz, 1s/6g @60Hz). Besides excellent performances in terms of consistency and retention, Kold S is designed to protect coffee against exposure to heat even should grinding times be extended, thanks to a specific mechanical construction with a belt-driven transmission, to low RPM and to a double cooling system.









FEATURES



Easy to clean grinding chamber with no loss of grind settings



Low retention geometries



High precision knob with lap counter to precisely know the grind setting

Micrometric grind adjustment

electronic version

19-language electronic control panel. Programmable single, double and third dose buttons. Manual grinding. Steps of a hundredth of a second. Manual grinding mode. Daily grinding statistics. Pause funcion in between grinding. Alerts on service needs.



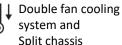
GFC - Grind Flow Control System Get UNIFORM COFFEE GROUNDS in your portafilter while keeping grounds from getting on the counter (ELECTROSTATIC CHARGE REDUCTION). Removable aluminum outlet insert equipped with 3 interchangeable wire dampers. Choose the best damper for you according to coffee origin, roast profile, weather conditions or barista preferences (AntiClumping, AntiDust, Hybrid dampers).



On-Demand grinding can be activated with the portafilter



Adjustable portafilter holder





Wi-Fi connectivity module for IoT Internet of Things features

OPTION

A: Doser configuration: Oversized dose (8-10.5 g - 0.28-0.36 oz) Spring tamper with extended portafilter support. Easy tamper for doser

COLORS







KEEP IT COOL

configurations: E - Au

conical burrs





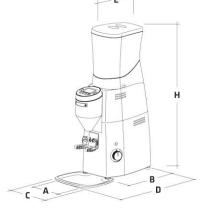






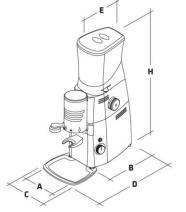








	mm	inches
Α	215	81/2
В	310	121/4
С	240	9 1/2
D	480	19
Е	240	9 1/2
Н	700	27 3/4



Kold S A

	mm	inches
Α	215	8 1/2
В	310	121/4
С	240	9 1/2
D	480	19
E	240	9 1/2
Н	700	27 3/4

	Kold S electronic	Kold S automatic
Power	800 watt	800 watt
Grinding Burrs	ref. 186C 71 mm (2 3/4 inches)	single ph. 186C 71 mm (2 3/4 inches) - three ph. 187C 83 mm (3 1/4 inches)
Grinding Burrs Speed	420 rpm @50Hz 500 rpm @60Hz	420 rpm @50Hz 500 rpm @60Hz
Hopper capacity	1.5 kg (3.3 lbs)	1.5 kg (3.3 lbs)
Net weight	30 kg (66 lbs)	30 kg (66 lbs)

DESIGNED FOR SPECIALTY COFFEE

Mazzer digital ZM is the coffee grinder designed for specialty coffee.

It is extremely flexible and can be used both for filter coffee and espresso just changing the burrs. ZM boasts a digital grind adjustment system allowing the barista to control the distance between the burrs in microns so that the grind setting is understandable, accurate and repeatable. On the digital display 20 preset grind settings can be recorded, with 4 pre-programmable buttons for quick recipe recall. The ZM has coffee retention of under 0.45 grams to allow for single dosing. These features create a grinder that fits perfectly in the workflow of a specialty cafe.





ZM







FEATURES



Digital grind adjustment to control the distance between the burrs in microns



Electronic true zero calibration



Easy to clean grinding chamber with no loss of grind settings



Low coffee retention to allow for single dosing



On demand dosing capability



Double fan cooling system and low rpm



Lockable canistert to keep coffee grounds from getting on the counter



Flipping display to allow easy access to the grinding chamber for cleaning and burr replacement

EQUIPMENT FEATURES

1 bag holder, 2 canisters

OPTION

Inox canister, 1.3 kg (2.9 lbs) hopper, burrs to grind filter coffee ref. 151G, ref. 151F, espresso ref. 151B.

silver

COLORS

pure white matte black



ZM



DESIGNED FOR SPECIALTY COFFEE







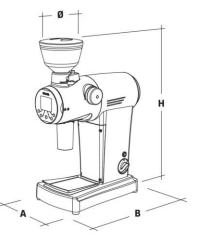








	ZM digital	
Power	800 watt	
Grinding Burrs	ref. 151F filter or 151B espresso 83 mm (3 1/4 inches)	
Grinding Burrs Speed	900 rpm @50Hz 1050 rpm @60Hz	
Hopper capacity	0.32 kg (0.7 lbs)	
Net weight	35 kg (77 lbs)	



	mm	inches
Α	245	9¾
В	430	17
Ø	160	6 1/4
Н	645	25 1/2

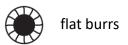
ZM Plus

ESPRESSO & FILTER | SINGLE DOSING | DIGITAL CONTROL

The ZM Plus boasts all the features of the digital ZM grinder, plus a special unit that facilitates both the espresso and filter coffee grinding processes, thereby making it a powerful, flexible tool for speciality coffee. Its multifunctional features include universal portafilter holder for espresso, quick-connect canister for filter coffee and bag holder.



ZM Plus



FEATURES

0000

Digital grind adjustment to control the distance between the burrs in microns



Electronic true zero calibration



Easy to clean grinding chamber with no loss of grind settings



Adjustable portafilter holder



On demand dosing capability



Double fan cooling system and low rpm



Lockable canistert to keep coffee grounds from getting on the counter



Flipping display to allow easy access to the grinding chamber for cleaning and burr replacement

EQUIPMENT FEATURES

1 bag holder, 2 canisters, universal portafilter holder for espresso. 1 spout with lever for espresso. Standard fitted burrs upon request: K151F, K151G for filter - K151B for espresso - K151I hybrid for espresso and filter

OPTION

Inox canister, 1.3 kg (2.9 lbs) hopper

COLORS

pure white matte black silver







ZM Plus



ESPRESSO & FILTER | SINGLE DOSING | DIGITAL CONTROL





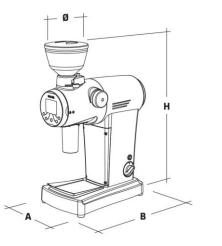








	ZM Plus
Power	800 watt
	ref. K151F and K151G for filter - K151B for espresso - K151I hybrid for espresso and filter, Ø 83
Grinding Burrs	mm - 3 1/4 inches
Grinding Burrs Speed	900 rpm @50Hz 1050 rpm @60Hz
Hopper capacity	0.32 kg (0.7 lbs)
Net weight	35 kg (77 lbs)



	mm	inches
Α	245	93/4
В	430	17
Ø	160	6 1/4
Н	645	25 1/2